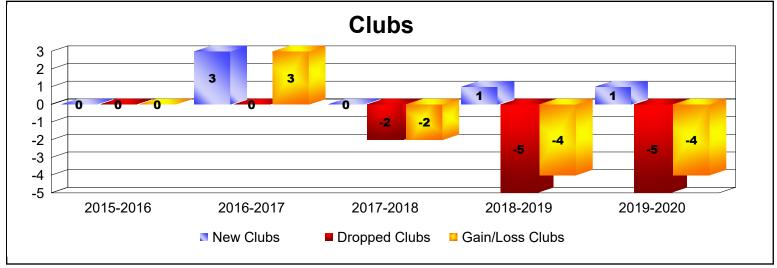
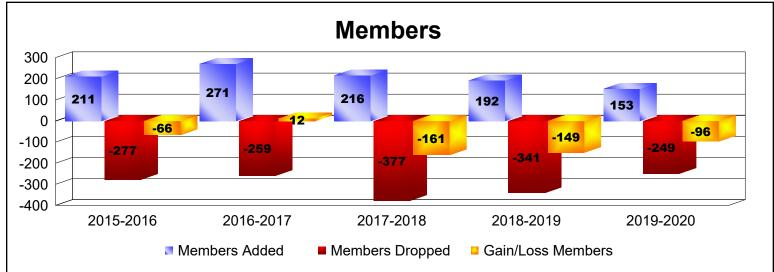
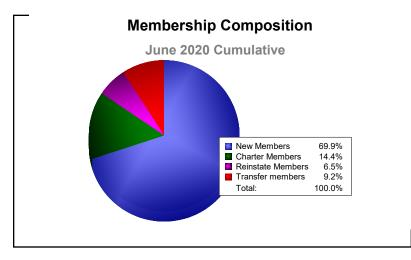
District 43 Y

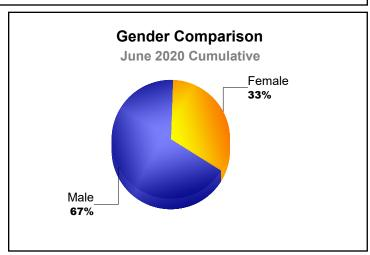
As of June 2020 Cumulative

Year	New Clubs	Dropped Clubs	Gain/ Loss Clubs	New Members	Charter Members	Reinstate Members	Transfer Members	Total Member Added	Total Members Dropped	Gain/ Loss Members
2015-2016	0	0	0	188	0	15	8	211	-277	-66
2016-2017	3	0	3	175	78	8	10	271	-259	12
2017-2018	0	-2	-2	179	0	29	8	216	-377	-161
2018-2019	1	-5	-4	152	21	17	2	192	-341	-149
2019-2020	1	-5	-4	107	22	10	14	153	-249	-96
Average	1	-2	-1	160	24	16	8	209	-301	-92









MBR0065 Page 1 of 1 7/7/2020 3:47:02AM